



# Communication A Useful Excel-Based Program for Kinetic Model Discrimination

Lidia Pino<sup>1,\*</sup>, Vincenzo Recupero<sup>1</sup> and Agustín Hernández<sup>2</sup>

- <sup>1</sup> CNR Istituto di Tecnologie Avanzate per l'Energia "Nicola Giordano", Via Salita S. Lucia sopra Contesse 5, 98126 Messina, Italy; vincenzo.recupero@itae.cnr.it
- <sup>2</sup> Universidade de São Paulo, Instituto de Ciências Biomédicas, Departamento de Parasitologia, Av. Prof. Lineu Prestes 1374, 05508-000 Sao Paulo, Brazil; agustin.hernandez@usp.br
- \* Correspondence: lidia.pino@itae.cnr.it

Received: 3 October 2018; Accepted: 15 November 2018; Published: 20 November 2018



**Abstract:** In the present study, the ANEMONA.XLT tool, an Excel template that was designed for calculation of enzyme kinetic parameters, has been successful adapted to some proposed models for dry reforming reaction, such as Eley-Rideal or Langmuir-Hinshelwood kinetic models. Model discrimination by non-linear regression analysis has been applied to data from the literature; the predicted kinetic parameters that were obtained using ANEMONA.XLT were fully comparable with those already published. Thus, the template can be a helpful and user-friendly alternative tool for researchers who do not have advanced skills in computer programming.

Keywords: ANEMONA.XLT; Microsoft Excel template; non-linear analysis

## 1. Introduction

In the last decade the growing energy demand, furnished primarily from fossil fuels, have created environmental issues due to the generation of greenhouse gases ( $CO_2$  and  $CH_4$ ). The reduction of CO<sub>2</sub> and CH<sub>4</sub> emissions into the atmosphere and their possible recycling, induced a growing interest in dry reforming (DR) reaction (CO<sub>2</sub> + CH<sub>4</sub>  $\rightarrow$  2H<sub>2</sub> + 2CO;  $\Delta$ H°<sub>298 K</sub> = 247 kJ/mol), able to produce syngas, a building block for the synthesis of different chemicals and oxygenated fuels [1–3]. Besides, CH<sub>4</sub> and CO<sub>2</sub> gases are the main constituents of biogas, a fuel that is produced extensively by various anaerobic biological waste treatments. The biogas quality is often adequate to DR reaction but its use can be enhanced through the mentioned process [4,5]. Common catalysts for DR reaction are composed either by noble metals (Pt, Rh, Ru, Ir) or transition metals, such as Ni, Co and Fe. The major problem encountered in the process is the rapid catalyst deactivation by carbon deposition. Although noble metals are very active and more coke-resistant than Ni-based catalysts, the former systems are preferred to noble metal-based samples, as they are cheaper and widely available, making DR reaction a more industrially-viable process. To study the mechanisms of DR reaction and to determine the related kinetic parameters is fundamental for developing effective catalytic systems and consequently for commercializing methane-reforming technologies. Kinetic analysis, performed in order to find the suitable mechanistic model that adequately describes the reaction rate and defines the chemical process, can be used for the optimization of the catalyst design.

Generally, there are three typical kinetic models that are applied to describe reforming reactions: Power law, Eley-Rideal and Langmuir Hinshelwood models [6,7]. The Power law model, in the form of:

$$r_i = A \exp\left(-\frac{E_a}{RT}\right) p_{\text{CH4}}^m p_{\text{CO2}}^n$$

(where;  $r_i$ , rates of consumption of CH<sub>4</sub> and CO<sub>2</sub>; *m* and *n*, reaction orders; *A*, pre-exponential factor;  $E_a$ , apparent activation energy; *R*, universal gas constant; *T*, reaction temperature;  $p_{CH4}$  and  $p_{CO2}$ , partial pressure of CH<sub>4</sub> and CO<sub>2</sub>, respectively), has the advantage of simplicity in its application and determination, but it concerns only the overall activation energy and reaction orders and, besides, it is valid for only a narrow range of partial pressures. In the Eley-Rideal models, it is assumed that one reactant is associatively adsorbed onto the catalyst surface at thermodynamic equilibrium, while the second reagent remains in the gas phase; the slow reaction between the adsorbed species with the gaseous reactant is the rate determining step (RDS). For the basic reaction (CH<sub>4</sub> + CO<sub>2</sub>  $\stackrel{kref}{\leftrightarrow}$  2CO + 2H<sub>2</sub>), the generalized rate equation can be represented as:

$$r_{ref} = k_{ref} \left( p_{\text{CH4}} p_{\text{CO2}} - \frac{p_{\text{CO}}^2 p_{\text{H2}}^2}{K_{ref}} \right)$$

where  $k_{ref}$  is the thermodynamic equilibrium constant of the reforming reaction. Alternatively, one or two elementary reactions are assumed as RDS in Langmuir Hinshelwood models, generalized as:

$$r_{ref} = \frac{k_{ref} K_{\text{CO2}} K_{\text{CH4}} \left( p_{\text{CH4}} p_{\text{CO2}} - \frac{p_{\text{H2}}^2 p_{\text{CO}}^2}{K_{ref}} \right)}{\left( 1 + K_{\text{CO2}} p_{\text{CO2}} + K_{\text{CH4}} p_{\text{CH4}} \right)^2}$$

while the others are at thermodynamic equilibrium. The elementary reactions steps are generally derived from the dissociative adsorption of both reactants, i.e., CH<sub>4</sub> decomposition and CO<sub>2</sub> decomposition/activation [8].

In order to evaluate the correct rate expression that most adequately describes the process, it is needed a discrimination between the different proposed models by fitting the experimental data. Many commercial software packages (Polymath, Mathcad, Matlab) can be used, but they often require some knowledge of mathematics, data management is not easy, they tend to display data-results-analysis in multiple and separate windows that can lead to confusion and, furthermore, they are expensive. To overcome these issues, we have tested the ANEMONA.XLT program [9], a free Excel template, for its suitability to estimate kinetic parameters by fitting literature data to some typical kinetic models that were proposed for the DR reaction.

The ANEMONA.XLT program, as developed by Hernández and Ruiz [9] for the specific calculation of enzyme kinetic parameters, is a collection of mathematical models corresponding to mono- or pseudo-monosubstrate reactions (Michaelis–Menten, double Michaelis–Menten, Hill model, substrate inhibition) and the most common bisubstrate mechanisms (ping-pong, ordered, and random). These models can be easily modified according to the different kinetic models, such as those proposed for DR reactions, as evidenced in this note.

## 2. Background

A brief description of some representative kinetic models that were proposed for the DR reaction considered in this study are shown below. In the Eley-Rideal mechanism, initially proposed by Mark et al. [10], associatively adsorption of one reactant on the catalyst surface at adsorption equilibrium is assumed. Reaction of the adsorbed species with the remaining reactant in gas phase, that leads to the product formation, is the RDS. Theoretically, both reactants can be adsorbed species [7]. For the bimolecular reaction between  $CO_2$  adsorbed on the catalyst surface and un-adsorbed  $CH_4$  in the gas phase, the rate equation is the following:

$$-rate_{CH4} = \frac{kK_{CO2}p_{CH4}p_{CO2}}{(1 + K_{CO2}p_{CO2})}$$
(Model 1)

where *k* is the rate constant for DR reaction,  $K_{CO2}$  is the adsorption constant of CO<sub>2</sub>,  $p_{CH4}$  and  $p_{CO2}$  indicate the partial pressure of CH<sub>4</sub> and CO<sub>2</sub>, respectively. In the Eley-Rideal model, the rate depends on the concentration of the un-adsorbed species and the extent of the surface coverage of the adsorbed species. Assuming the CO<sub>2</sub> adsorption on the surface and un-adsorbed CH<sub>4</sub> in the gas phase, the rate equation becomes:  $r = k\theta_{CO2}p_{CH4}$ . The balance between the fraction of occupied sites  $\theta_{CO2}$  ( $\theta_{CO2} = K_{CO2}p_{CO2}\theta_x$ ) and the fraction of vacant sites  $\theta_x$  ( $\theta_x = \frac{1}{1+K_{CO2}p_{CO2}}$ ), by application of the MARI (most abundant reaction intermediate) concept, the rate equation results in the formulated Model 1.

Alternatively, a heterogeneous Eley-Rideal model has been proposed by Olsbye et al. [11]. The model involves the  $CH_4$  adsorption on the catalyst surface and its dissociation into  $CH_x$  and H; the reaction between  $CH_x$  and  $CO_{2,g}$  became the RDS (at low pressure of  $CO_2$ ). The related kinetic expression is represented by the following equation:

$$-rate_{\text{CH4}} = \frac{kK_{\text{CH4}}p_{\text{CH4}}p_{\text{CO2}}^m}{(1 + K_{\text{CH4}}p_{\text{CH4}})} \text{ (Model 2)}$$

where  $K_{CH4}$  is the rate constant for CH<sub>4</sub> adsorption. Similarly the previous concepts, applied to CH<sub>4</sub> adsorbed on the surface, can be extended to the Model 2.

Langmuir-Hinshelwood rate models are generally proposed for reaction mechanisms that involve the dissociative adsorption of  $CH_4$  and  $CO_2$  followed by the surface reactions of the adsorbed species (rate determining step) to produce  $H_2$  and CO.

A stepwise mechanism, where in the RDS the  $CH_4$  is decomposed to hydrogen and active carbon followed by the direct and fast conversion of this active carbon to  $CO_2$  and 2CO, is represented as [11,12]:

$$-rate_{CH4} = \frac{kp_{CH4}p_{CO2}}{(1 + K_{CH4}p_{CH4})(1 + K_{CO2}p_{CO2})}$$
(Model 3)

while the associative adsorption of CH<sub>4</sub> and CO<sub>2</sub> molecules on a single site can be described as [6]:

$$-rate_{CH4} = \frac{kK_{CO2}K_{CH4}p_{CH4}p_{CO2}}{(1 + K_{CO2}p_{CO2} + K_{CH4}p_{CH4})^2}$$
(Model 4).

The acid or basic functionalities of the catalyst support can influence the reaction mechanism with a bi-functional pathway where  $CH_4$  and  $CO_2$  are activated on different sites and the reaction intermediates react at the metal-support interfacial sites. Basic supports, like La<sub>2</sub>O<sub>3</sub>, enhance the non-dissociative  $CO_2$  adsorption in the form of carbonates or bicarbonates [13,14]; this mechanism, with a two-step single site as RDS, can be represented by the following reactions:

$$CH_4 + S \stackrel{K_1}{\leftrightarrow} S - CH_4 \ (equilibrium) \tag{1}$$

$$S - CH_4 \stackrel{k_2}{\leftrightarrow} S - C + 2H_2 \quad (slow step) \tag{2}$$

$$CO_2 + La_2O_3 \stackrel{K_3}{\leftrightarrow} La_2O_2CO_3 \ (equilibrium)$$
(3)

$$La_2O_2CO_3 + C - S \stackrel{k_4}{\leftrightarrow} La_2O_3 + 2CO + S (slow step)$$
(4)

These include the CH<sub>4</sub> activation on metal catalyst (*S*) and the reaction of  $La_2O_2CO_3$  with C deposited on Ni particles at the interface between Ni and  $La_2O_2CO_3$  as rate determining steps. Hence, the related rate equation can be written as:

$$-rate_{CH4} = \frac{K_1 k_2 K_3 k_4 p_{CH4} p_{CO2}}{K_1 K_3 k_4 p_{CH4} p_{CO2} + K_1 k_2 p_{CH4} + K_3 k_4 p_{CO2}}$$
(Model 5)

where  $K_1$  and  $K_3$  denote the adsorption equilibrium constant for CH<sub>4</sub> and CO<sub>2</sub>, respectively;  $k_2$  is the rate constant of methane decomposition (craking) on the metallic surface, while  $k_4$  is the rate constant of the reaction between the surface carbonate species and the C deposited on the catalytic surface [15,16].

Sierra Gallego et al. [17] for the Ni/La<sub>2</sub>O<sub>3</sub> catalyst obtained from LaNiNO<sub>3</sub> perovskites structure, proposed an additional dual active site mechanism involving analogous reaction steps:

1/

$$CH_4 + S_1 \stackrel{K_1}{\leftrightarrow} S_1 - CH_4 \ (equilibrium) \tag{5}$$

$$S_1 - CH_4 \stackrel{k_2}{\leftrightarrow} S_1 - C + 2H_2 \quad (slow \ step) \tag{6}$$

$$CO_2 + S_2 \stackrel{K_3}{\leftrightarrow} S_2 - CO_2(equilibrium)$$
 (7)

$$S_2 - CO_2 + S_1 - C \stackrel{\kappa_4}{\leftrightarrow} S_2 + 2CO + S_1 (slow step)$$
(8)

where  $S_1$  and  $S_2$  represent metallic nickel and support La<sub>2</sub>O<sub>3</sub> active sites, respectively. The related rate of methane conversion assumes the following form:

$$-rate_{CH4} = \frac{K_1 k_2 K_3 k_4 p_{CH4} p_{CO2}}{K_3 k_4 p_{CO2} + K_1 K_3 k_4 p_{CH4} p_{CO2} + K_1 k_2 p_{CH4} + K_1 k_2 K_3 p_{CO2}}$$
(Model 6)

All of these selected models, which can be considered as representatives of the process, have been introduced into the ANEMONA.XLT tool in order to verify the suitability of the program. The existing models have been properly modified; the experimental data (*rate*<sub>CH4</sub>, reagents partial pressure and reaction temperature) employed for the fitting procedure have been derived from the related literature [15,17–20].

## 3. Results

Table 1 summarizes the results obtained by fitting the experimental data reported by Özkara-Aydinoğlu and Aksoylu [18] and Ayodele et al. [19] to models from 1 to 4; the goodness of fit is evaluated by the variance of experimental error ( $\sigma^2$ ) and/or Root mean square deviation (Rmsd), in accordance to what the authors reported in the original articles.

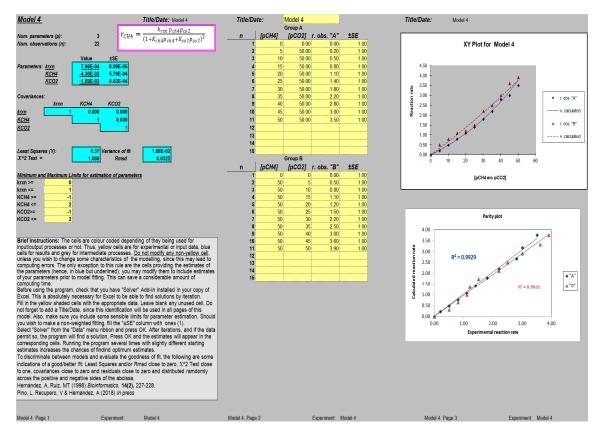
When compared side by side, the estimations of the parameters obtained using the ANEMONA tool were in accordance with those reported by the authors, taking into account the possible inaccuracy of our starting data. A screen capture of the sheet fitting Model 4 after convergence is presented in Figure 1. It is interesting to note that the presence of graph plots (parity plot, analysis of residuals) represents a simple way to visualize the effects on the fit of any variation in the values of the parameter estimated.

Model No.	Parameters from ANEMONA.XLT			Parameters from Literature			
	Rate Parameters	$\sigma^2$ (mmol g <sup>-1</sup> s <sup>-1</sup> )	Rmsd	Rate Parameters	$\sigma^2$ (mmol g <sup>-1</sup> s <sup>-1</sup> )	Rmsd	Refs.
1	$k = 14.34 \text{ mmol } \text{g}^{-1} \text{ s}^{-1} \text{ atm}^{-1}$ $K_{CO2} = 3.00 \text{ atm}^{-1}$	$1.6 imes10^{-6}$		$k = 14.34 \text{ mmol g}^{-1} \text{ s}^{-1} \text{ atm}^{-1}$ $K_{\text{CO2}} = 2.99 \text{ atm}^{-1}$	$2.29  imes 10^{-6}$		[18]
2	$k = 2020.0 \text{ mmol } \text{g}^{-1} \text{ s}^{-1}$ $K_{CH4} = 0.076 \text{ atm}^{-1}$ $m = 1.35 \text{ atm}^{-1}$	$9.69  imes 10^{-5}$		$k = 2020 \text{ mmol } \text{g}^{-1} \text{ s}^{-1}$ $K_{CH4} = 0.078 \text{ atm}^{-1}$ $m = 1.36 \text{ atm}^{-1}$	$8.88 \cdot 10^{-5}$		[18]
3	$k = 60.00 \text{ mmol g}^{-1} \text{ s}^{-1} \text{ atm}^{-2}$ $K_{CH4} = 2.00 \text{ atm}^{-1}$ $K_{CO2} = 6.82 \text{ atm}^{-1}$	$3.17  imes 10^{-5}$		$k = 68.18 \text{ mmol g}^{-1} \text{ s}^{-1} \text{ atm}^{-2}$ $K_{CH4} = 1.55 \text{ atm}^{-1}$ $K_{CO2} = 10.57 \text{ atm}^{-1}$	$2.86  imes 10^{-6}$		[18]
3	$k = 2.67 \times 10^{-4} \text{ mmol s}^{-1} \text{ kPa}^{-(\alpha+\beta)}$ $K_{CH4} = -5.94 \times 10^{-31} \text{ kPa}^{-1}$ $K_{CO2} = 1.96 \times 10^{-2} \text{ kPa}^{-1}$		$\begin{array}{c} 0.012\\ (R^2 = 0.970) \end{array}$	$k = 1.02 \times 10^{-4} \text{ mmol s}^{-1} \text{ kPa}^{-(\alpha+\beta)}$ $K_{CH4} = -1.15 \times 10^{-31} \text{ kPa}^{-1}$ $K_{CO2} = 3.06 \times 10^{-2} \text{ kPa}^{-1}$		$0.028 \\ (R^2 = 0.965)$	[19]
4	$k = 50.0 \text{ mmol } \text{g}^{-1} \text{ s}^{-1}$ $K_{CO2} = 1.76 \text{ atm}^{-1}$ $K_{CH4} = 0.54 \text{ atm}^{-1}$	$5.68 \times 10^{-6}$		$k = 49.9 \text{ mmol } \text{g}^{-1} \text{ s}^{-1}$ $K_{CO2} = 1.74 \text{ atm}^{-1}$ $K_{CH4} = 0.55 \text{ atm}^{-1}$	$9.98  imes 10^{-6}$		[18]
4	$T_{\text{Reaction}} = 923 \text{ K}$ $k = 1.80 \times 10^{-4} \text{ mmol min}^{-1} \text{kPa}^{-(\alpha+\beta)}$ $K_{\text{CH4}} = -6.13 \times 10^{-3} \text{ kPa}^{-1}$ $K_{\text{CO2}} = -3.2 \times 10^{-3} \text{ kPa}^{-1}$		0.0058 $(R^2 = 0.970)$	$k = 1.56 \times 10^{-4} \text{ mmol min}^{-1} \text{ kPa}^{-(\alpha+\beta)}$ $K_{\text{CH4}} = -6.29 \times 10^{-3} \text{ kPa}^{-1}$ $K_{\text{CO2}} = 3.6 \times 10^{-3} \text{ kPa}^{-1}$		0.028 $(R^2 = 0.973)$	[19]
4	$T_{\text{Reaction}} = 973 \text{ K}$ $k = 3.69 \ 10^{-4} \text{ mmol min}^{-1} \text{ kPa}^{-(\alpha+\beta)}$ $K_{\text{CH4}} = -7.07 \times 10^{-3} \text{ kPa}^{-1}$ $K_{\text{CO2}} = -1.53 \times 10^{-3} \text{ kPa}^{-1}$		0.040 ( $R^2 = 0.98$ )	$k = 4.32 \times 10^{-4} \text{ mmol min}^{-1} \text{ kPa}^{-(\alpha+\beta)}$ $K_{CH4} = -6.36 \times 10^{-3} \text{ kPa}^{-1}$ $K_{CO2} = 9.19 \times 10^{-4} \text{ kPa}^{-1}$		0.036 $(R^2 = 0.98)$	[19]
4	$T_{\text{Reaction}} = 1023 \text{ K}$ $k = 7.96 \times 10^{-4} \text{ mmol min}^{-1} \text{ kPa}^{-(\alpha+\beta)}$ $K_{\text{CH4}} = -4.36 \times 10^{-3} \text{ kPa}^{-1}$ $K_{\text{CO2}} = -1.09 \times 10^{-3} \text{ kPa}^{-1}$		0.032 ( $R^2 = 0.985$ )	$k = 1.56 \times 10^{-4} \text{ mmol min}^{-1} \text{ kPa}^{-(\alpha+\beta)}$ $K_{CH4} = -6.29 \times 10^{-3} \text{ kPa}^{-1}$ $K_{CO2} = 3.6 \times 10^{-3} \text{ kPa}^{-1}$		$\begin{array}{c} 0.028\\ (R^2 = 0.973) \end{array}$	[19]

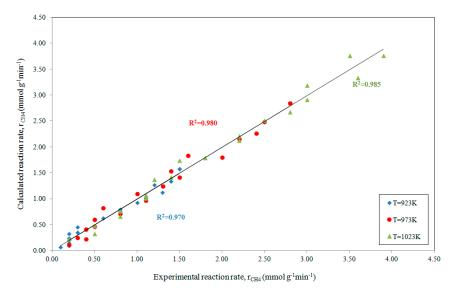
**Table 1.** Model parameters predicted by ANEMONA.XLT template compared with analogous literature data.

 $\sigma^2$  = variance of the experimental error; Rmsd = Root mean square deviation.

The related parity plot depicted in Figure 2, where the experimental reaction rate (at increasing reaction temperatures) is related to the calculated rate, demonstrates the appreciable quality of the fitting with  $R^2$  ranging from 0.970 to 0.985.



**Figure 1.** Screen capture of a worksheet template for the determination of kinetic parameters (k,  $K_{CH4}$  and  $K_{CO2}$ ; Model 4 [19]); after reaching convergence, the variance of the fit and Rmsd values, together with additional graphs showing the original data vs. the independent variables ( $p_{CH4}$  and/or  $p_{CO2}$ ) and a parity plot (experimental vs. calculated rate), are displayed.



**Figure 2.** Parity plot for the rate of CH<sub>4</sub> consumption, at increasing reaction temperatures, when comparing experimental data [19] with estimates obtained using ANEMONA after fitting Model 4 for the methane dry reforming reaction.

Models 5 and 6 involving the prediction of four parameters ( $K_1$ ,  $k_2$ ,  $K_3$ , and  $k_4$ ) become a more complex mathematical model. Model 5 has been applied by Múnera et al. [15] to catalytic systems, including a catalytic active phase (Rh) supported on La<sub>2</sub>O<sub>3</sub>; the authors derive the equilibrium constant  $K_3$ , related to the adsorption equilibrium of CO<sub>2</sub> on the support (Equation (3)), from thermodynamic data reported in literature by Shirsat et al. [21]:

$$K_3 = 5.817 \times 10^{-9} \exp\left(\frac{1750.2}{T}\right) \left(k P a^{-1}\right)$$
(9)

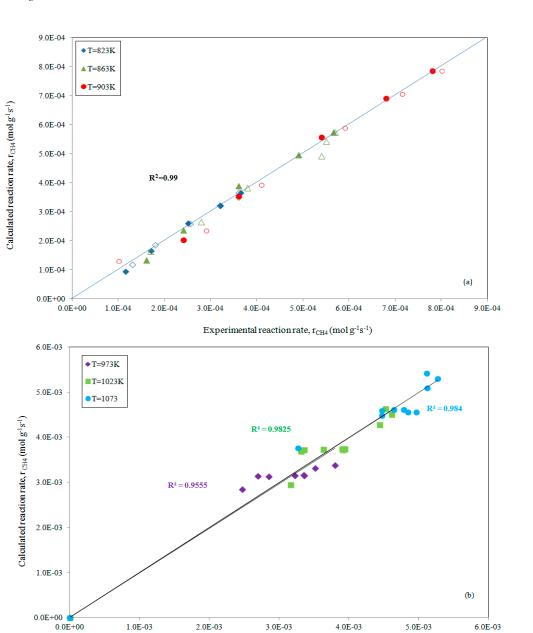
On this basis, the predicted parameter values by application of the ANEMONA tools are summarized in Table 2, along with the parameter estimations by the cited authors [15].

The slight differences between our predicted data and those that were reported earlier can be ascribed to different factors (fitting procedure and/or inaccuracy of our starting data); while a good fitting, with  $R^2 = 0.99$ , emerges from the parity plot that is depicted in Figure 3a.

Model No.	Kinetic Parameters from ANEMONA.XLT			Kinetic Parameters from Literature		Refs.
widdel ind.	T <sub>reaction</sub> (K) Rate Parameters		Rmsd			_ Keis.
5	823		$5.29  imes 10^{-6}$		(*)	[15]
5	863		$1.25  imes 10^{-5}$			[15]
5	903		$1.95  imes 10^{-5}$	$ \begin{aligned} & k_1 = (30 \pm 3.18) \times 10^{-3}  \mathrm{kPa^{-1}} \\ & k_2 = (1.9 \pm 0.31) \times 10^{-3}  \mathrm{mol} \cdot \mathrm{g^{-1}} \cdot \mathrm{s^{-1}} \\ & k_3 = (1.85 \pm 0.003)  \mathrm{kPa^{-1}} \\ & k_4 = (4.05 \pm 0.0025) \times 10^{-5}  \mathrm{mol} \cdot \mathrm{g^{-1}} \cdot \mathrm{s^{-1}} \end{aligned} $		[15]
5	973		$\frac{1.10 \times 10^{-4}}{(R^2 = 0.9555)}$		$(R^2 = 0.9392)$	[20]
5	1023		$7.61 \times 10^{-6}$ ( $R^2 = 0.9825$ )		$(R^2 = 0.9721)$	[20]
5	1073		$8.21 \times 10^{-6}$ ( $R^2 = 0.984$ )		$(R^2 = 0.9483)$	[20]
6	973		$1.57  imes 10^{-6}$		(**)	[17]

Table 2. Model parameters predicted by ANEMONA.XLT template from Models 5 and 6.

(\*) =  $\pm 95\%$  confidence interval; (\*\*) = deviation from the experimental data below 5%.



**Figure 3.** Parity plot for the rate of CH<sub>4</sub> consumption, at increasing reaction temperatures while maintaining  $p_{CO2}$  (full symbols) or  $p_{CH4}$  constant (empty symbols), comparing experimental data [15] and estimates obtained using ANEMONA after fitting Model 5 for the methane dry reforming reaction (**a**) and for experimental data from Reference [20] (**b**), respectively.

 $Experimental \ reaction \ rate, \ r_{CH4} \ (mol \ g^{-1} s^{-1})$ 

Similarly, the prediction of all the parameters present in Model 5 has been carried out by fitting the experimental data reported by Fan et al. [20] with a bimetallic Ni-Co/MgO-ZrO<sub>2</sub> catalyst. The fitting results, as reported in Table 2 and depicted in Figure 3b, confirm the appreciable reliability of the ANEMONA.

The complexity of Model 6 is solved by Sierra Gallego et al. [17] introducing in the model the value  $K_1k_2$  ( $K_1k_2 = 2.61 \times 10^{-3} \exp\left(\frac{-4300}{T}\right)$ , kPa<sup>-1</sup>) from previous literature [13]; the individually derived kinetic constants are reported in Table 2. Clearly, the estimations evaluated by ANEMONA were in accordance with those that were reported by the authors in the original article.

#### 4. Advantages and Limitations

The reliability of the ANEMONA tool is dependent on the input parameters; indeed, if the initial parameters are inappropriate, the iteration process can result in a wrong solution. Similar published data, or alternatively, educated guesses can be used. The standard procedure consists in the variation of these data up and down, the repetition of the non-linear estimation, checking and discarding both estimations and initial guesses that produce absurd fitting and focusing on the estimated parameters with good fittings (i.e., little differences between the estimations and the experimental data).

The next step will be to check the physical significance of the fitted parameters; for example, if the adsorption equilibrium constant is one of the derived parameters, the fitted value must decrease with increasing temperature, because the adsorption is an exothermic process. As we have shown in this report, ANEMONA.XLT is flexible enough to be useful in the estimation of kinetic parameters, not only for biochemical reactions, but also for purely chemical ones. The only limitation is the availability of a reasonable mathematical model.

### 5. Conclusions

In this study, the suitability and adaptability of the Excel template, ANEMONA.XLT, with the purpose of fitting experimental data to some kinetic models proposed for dry reforming reactions, has been evidenced; the reliability of the tools was demonstrated by successful comparison of the results of the analysis using ANEMONA.XLT with those that were reported in the literature obtained with other software packages. The estimated parameters were considered satisfactory and, therefore, ANEMONA.XLT can be a reliable tool for the routine model discrimination pertaining reforming reactions as well as a fast and easy one to use.

Author Contributions: L.P. has adapted the ANEMONA.XLT tool to dry reforming kinetic models and written the paper; A.H. contributed to the algorithm design and revised the manuscript; V.R. has given his overall supervision.

**Funding:** This work was funded by the Fundação de Amparo à Pesquisa do Estado de São Paulo (FAPESP) through grant number 2014/10443-0.

Availability: The program is available from: https://github.com/oilarrak/ANEMONA.

Conflicts of Interest: The authors declare no conflict of interest.

## References

- 1. Abdullah, B.; Ghani, N.A.A.; Vo, D.-V.N. Recent advance in dry reforming of methane over Ni-Based catalysts. *J. Clean. Prod.* **2017**, *162*, 170–185. [CrossRef]
- Pakhare, D.; Spivey, J. A review of dry (CO<sub>2</sub>) reforming of methane over noble metal catalysts. *Chem. Soc. Rev.* 2014, 43, 7813–7837. [CrossRef] [PubMed]
- Pino, L.; Italiano, C.; Vita, A.; Laganà, M.; Recupero, V. Ce<sub>0.70</sub>La<sub>0.20</sub>Ni<sub>0.10</sub>O<sub>2-δ</sub> catalyst for biogas dry reforming: Influence of reduction temperature on the catalytic activity and stability. *Appl. Catal. B* 2017, 218, 779–792. [CrossRef]
- 4. Goula, M.A.; Charisiou, N.D.; Papageridis, K.N.; Delimitis, A.; Pachatouridou, E.; Iliopoulou, E.F. Nickel on alumina catalysts for the production of hydrogen rich mixtures via the biogas dry reforming reaction: Influence of the synthesis method. *Int. J. Hydrog. Energy* **2015**, *40*, 9183–9200. [CrossRef]
- Das, S.; Ashok, J.; Bian, Z.; Dewangan, N.; Wai, M.H.; Du, Y.; Borgna, A.; Hidajat, K.; Kawi, S. Silica-Ceria sandwiched Ni core-shell catalyst for low temperature dry reforming of biogas: Coke resistance and mechanistic insights. *Appl. Catal. B* 2018, 230, 220–236. [CrossRef]
- 6. Iyer, M.V.; Norcio, L.P.; Kugler, E.L.; Dadyburjor, D.B. Kinetic modelling for methane reforming with carbon dioxide over a mixed-metal carbide catalyst. *Ind. Eng. Chem. Res.* **2003**, *42*, 2712–2721. [CrossRef]
- Kathiraser, Y.; Oemar, U.; Saw, E.T.; Li, Z.; Kawi, S. Kinetic and mechanistic aspect for CO<sub>2</sub> reforming of methane over Ni based catalysts. *Chem. Eng. J.* 2015, 278, 62–78. [CrossRef]
- 8. Bao, Z.; Lu, Y.; Yu, F. Kinetic study of methane reforming with carbon dioxide over NiCeMgAl bimodal pore catalyst. *AIChE J.* **2017**, *63*, 2019–2029. [CrossRef]

- 9. Hernández, A.; Ruiz, M.T. An Excel template for calculation of enzyme kinetic parameters by non-linear regression. *Bioinformatics* **1998**, *14*, 227–228. [CrossRef] [PubMed]
- 10. Mark, M.F.; Mark, F.; Maier, W.F. Reaction kinetics of the CO<sub>2</sub> reforming of methane. *Chem. Eng. Tecnol.* **1997**, 20, 361–370. [CrossRef]
- 11. Olsbye, U.; Wurtzel, T.; Mleczko, L. Kinetic and reaction engineering studies of dry reforming of methane over a Ni/La/Al<sub>2</sub>O<sub>3</sub> catalyst. *Ind. Eng. Chem. Res.* **1997**, *36*, 5180–5188. [CrossRef]
- Wang, S.; Lu, G.Q. A comprensive study on carbon dioxide reforming of methane over Ni/γ-Al<sub>2</sub>O<sub>3</sub> catalysts. *Ind. Eng. Chem. Res.* 1999, 38, 2615–2625. [CrossRef]
- 13. Verykios, X.E. Catalytic dry reforming of natural gas for the production of chemicals and hydrogen. *Int. J. Hydrog. Energy* **2003**, *28*, 1045–1063. [CrossRef]
- 14. Carrara, C.; Múnera, J.; Lombardo, E.A.; Cornaglia, L.M. Kinetic and stability studies of Ru/La<sub>2</sub>O<sub>3</sub> used in the dry reforming of methane. *Top. Catal.* **2008**, *51*, 98–106. [CrossRef]
- 15. Múnera, J.F.; Cornaglia, L.M.; Vargas Cesar, D.; Schmal, M.; Lombardo, E.A. Kinetic studies of the dry reforming of methane over the Rh/La<sub>2</sub>O<sub>3</sub>-SiO<sub>2</sub> catalyst. *Ind. Eng. Chem. Res.* **2007**, *46*, 7543–7549. [CrossRef]
- Moradi, G.R.; Rahmanzadeh, M.; Sharifnia, S. Kinetic investigation of CO<sub>2</sub> reforming of CH<sub>4</sub> over La-Ni based perovskite. *Chem. Eng. J.* 2010, *162*, 787–791. [CrossRef]
- 17. Sierra Gallego, G.; Batiot-Dupeyrat, C.; Barrault, J.; Mondragón, F. Dual active-site mechanism for dry methane reforming over Ni/La<sub>2</sub>O<sub>3</sub> produced from LaNiO<sub>3</sub> perovskite. *Ind. Eng. Chem. Res.* **2008**, 47, 9272–9278. [CrossRef]
- Özkara-Aydinoğlu, S.; Aksoylu, A.E. A comparative study on the kinetics of carbon dioxide reforming of methane over Pt-Ni/Al<sub>2</sub>O<sub>3</sub> catalyst: Effect of Pt/Ni ratio. *Chem. Eng. J.* 2013, 215–216, 542–549. [CrossRef]
- Ayodele, B.V.; Abdullah, S.B.; Cheng, C.K. Kinetics and mechanistic studies of CO-rich hydrogen production by CH<sub>4</sub>/CO<sub>2</sub> reforming over praseodymia supported catalysts. *Int. J. Hydrog. Energy* 2017, 42, 28408–28424. [CrossRef]
- 20. Fan, M.-S.; Abdullah, A.Z.; Bathia, S. Utilization of Greenhouse Gases through Dry Reforming: Screening of Nickel-Based Bimetallic Catalysts and Kinetic Studies. *Chem. Sus. Chem.* **2011**, *4*, 1643–1653. [CrossRef]
- 21. Shirsat, A.N.; Ali, M.; Kaimal, K.N.G.; Bharadwaj, S.R.; Das, D. Thermochemistry of La<sub>2</sub>O<sub>2</sub>CO<sub>3</sub> decomposition. *Thermochim. Acta* 2003, 399, 167–170. [CrossRef]



© 2018 by the authors. Licensee MDPI, Basel, Switzerland. This article is an open access article distributed under the terms and conditions of the Creative Commons Attribution (CC BY) license (http://creativecommons.org/licenses/by/4.0/).